# Determinan Online Purchasing Decisions and Its Impact on Online Re-Purchase in Tangerang Selatan and Jakarta

#### Herry Krisnandi

{herry.krisnandi@civitas.unas.ac.id}, Nasional University, Jakarta, Indonesia

#### Rahayu Lestari

{rahayu.lestari@civitas.unas.ac.id}, Nasional University, Jakarta, Indonesia

#### Rahman Laba

{jeneponto2000@yahoo.com}, Faculty of Economics and Business, Hasanuddin University, Makassar, Indonesia.

#### **Mahlia Muis**

{mahliamuis@gmail.com}, Faculty of Economics and Business, Hasanuddin University, Makassar, Indonesia.

#### **Maat Pono**

{maatpono@yahoo.com}, Faculty of Economics and Business, Hasanuddin University, Makassar, Indonesia.

#### **ABSTRACT**

Purpose of this research discuss issues concerning to the purchase of repeated online done consumers/customers to the online. Respondents in this research was the consumers who makes purchase of products online in the areas surrounding the South Tangerang - Jakarta pass judgment in the form of answer a list of questionnaire researchers. Technique the analysis used to answer hypothesis in this research uses Structural Equation Modeling; should be conducted by Software Amos 22.00. Sample of the used as many as 200 respondents who being in the region South Tangerang-Jakarta. The results provide a summary associated with the decision to purchase the online there one variable product innovations have no influence, while two other variables affecting the promotion and trust. Online price relating to the purchase of online birthday there is one variable promotion the price does not affect, while two other variables affect. product innovations and trust.

#### **Keywords:**

Product Innovations Price Online Promotion, Trust, Decision To Purchase Online and Repurchases Online.

Article Received: 18 October 2020, Revised: 3 November 2020, Accepted: 24 December 2020

#### 1 Introduction

#### 1.1. Background

In 2015 Deloitte announced the good news for Indonesia. The second largest accountant company in the world that discusses the potential of online Small Medium Enterprise can increase economic growth in Indonesia. No half-hearted Indonesian economic growth is predicted to reach 7% if the current development of Online Small Medium Enterprise needed. Means there is an additional economic growth of 2%.

In Indonesia itself, the amount of internet users has reached 132 million people. This reflects that

more than half of Indonesia's population has an access to the internet. The same report even explained that 60% of the internet users can access the internet through smartphone. Besides the continues increase in internet access, the duration of internet usage in the world also keep increase significantly. In this case, Wearesocial reported that the average internet usage in the world is six hours per day through various devices (https://www.goodnewsfromindonesia.id, 2018). An interview conducted by Deloitte on 437 Indonesian Small Medium Enterpriseusing online and face-to-face panels. The Small Medium

Enterprise interviewed came from 6 major cities in Indonesia. These cities include Jakarta, Surabaya, Bandung, Semarang and Makassar. And it is proven that 3/4 Indonesian Small Medium Enterpriseare already using online marketing. As much as 36% of Indonesian Small Medium Enterprisestill only use offline marketing. While other Indonesian 37% Small Enterpriseuse online marketing, although its use is still in the one-way marketing stage. For Small Medium Enterprisewho already use advanced online marketing such as social media and chat, the number is only 18%. And the rest which is less than 9% of Indonesian Small Medium Enterprise that make the most of online marketing such as E-Commerce (http://goukm.id/ukm-online, 2018).

Technology has developed increasingly business have more opportunities to grow and develop quickly. The growth of e-commerce is also driven by the rapid technology adoption led by the increasing use of devices such as smart phones and tablets, and access to the internet through broadband, 3G, 4G, etc. [1]. Customers usually rely on the internet to purchase variety products and services online. It effectively can become the tool that helps customers in comparing prices, product features, and after sale services facilities which they will receive after the online purchase of the product made. In this case, E-commerce provides an advantage for the companies because it can fasilitate them to be easily in touch with the actual and potential customers [2].

Review rating of goods is the initial attitude of consumer, which is evaluated by the consumer on goods. The reviews systems of Business to Consumer and Consumer to Consumer are slightly different. In this case, Consumer to Consumer review system involves positive, moderate, and negative reviews, while Business to Consumer doesn't have this option. In this study, we analyze how the quantity of these star ratings on Consumer to Consumer website (Taobao) can affect the consumer purchase behavior. Some study show that the quantity of positive reviews have a significant role on the consumer decision

making, while the quantity of moderate reviews have no impact and the negative reviews have negative impact instead on consumers buying behavior. [2]

#### 1.2. Theoretical Framework

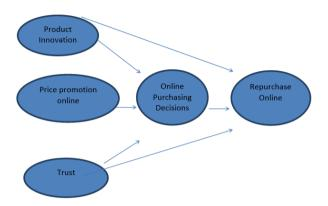


Fig.1. Research Concept

#### 1.3. Problem

Based on the background that has been described previously, the problems in this study are as follows:

- 1. How much influence the product innovation has on online purchasing decisions?
- 2. How much influence the online price promotion has on online purchasing decisions?
- 3. How much influence does trust have on online purchasing decisions?
- 4. How much influence does product innovation have on repurchases?
- 5. How big is the effect of online price promotions on repeat purchases?
- 6. How much influence does trust have on repurchases?
- 7. How big is the influence of online purchasing decisions on purchasing again?

#### 1.4. Hypothesis

The hypothesis in this study, among others:

 $H_1$  = There is a positive influence of product innovation on online purchasing decisions

 $H_2$  = There is a positive effect of online price promotions on online purchasing decisions

 $H_3$  = There is a positive influence of trust on online purchasing decisions

H<sub>4</sub> = Terdapat pengaruh positif inovasi produk terhadap pembelian ulang

 $H_5$  = There is a positive effect of product innovation on repurchases

 $H_6$  = There is a positive influence of trust on repurchases

 $H_7$  = There is a positive influence on online purchasing decisions on repeat purchases

#### 2 LITERATURE REVIEW

#### **2.1. UMKM**

Medium Business is a productive economic business that stands independently and carried out by the individuals or business entities that are not subsidiaries or branch companies which owned, controlled or a part of other small or large business, either directly or indirectly with a net worth or yield annual sales as stipulated in the Regional Regulation.

# 2.2. Online Marketing

Online channels are channels that can be reached by someone through a computer and modem. Modems connect computers to telephone lines so that computers can reach a variety of online information services.

Users can send e-mails, exchange ideas, shop for goods, and access news, food recipes, art information, and business information. The internet itself is free, although users must pay for commercial services to connect to it.

#### 2.3. Product Innovation

Innovation is a way to continue to build and develop organizations that can be achieved through the introduction of new technologies, new applications in the form of products and services, the development of new markets, and introducing new forms of organization. Innovations can be divided into two parts: first, process innovation involves the development of new management and organizational practices; second, product innovation involves the application of knowledge for the development of tangible new products and new services [4].

#### 2.4. Online Promotion

Promotional activities as a means of communication between producers and consumers to introduce products, both types, colors, shapes and prices, as well as the quality of products offered or produced by the company. Promotion [6], is information for the act of exchange and purchase or one-way information tool for someone.

Basically promotion is an effort in the field of information, persuasion appeal, communication and it can be said that promotion is a two-way exchange of information between the parties involved. For companies that produce products or services, interactions that occur between companies and consumers are only realized through the communication process. Online promotion is the process of activities carried out by parties (companies) in offering products or services that are introduced or advertised through online media (internet), so there are no face-to-face meetings between buyers and sellers.

#### 2.5. Online Prices

Price the amount of money or goods needed to obtain a combination of other goods accompanied by the provision of services. According [7], indicators used to measure prices include:

- 1. Prices that match benefits
- 2. Perception of prices and benefits
- 3. The price of goods is affordable
- 4. Price competition
- 5. Appropriate price with quality

#### **2.6.** Trust

So it can be stated that trust is a certain party's confidence in others in conducting a transaction where the party they believe will fulfill what is promised and as expected. In an online shopping system, when a consumer wants to decide to buy a product online or shop online, there must be a doubt that a risk will be accepted by the consumer. Therefore trust is very important in

electronic commerce since the internet business is believed by consumers.

Defining trust as the person most often guarded is about their privacy, that is, when they don't have trust in others. In this research, trust is interpreted as the online vendor can give consumers confidence about their privacy [9]. Indicator:

- 1. Security of transactions
- 2. Websites can protect privacy
- 3. Good service online vendors
- 4. Online vendors can be trusted
- 5. Trusted online shop

# 2.7. Online Purchasing Decisions

Purchase decisions are activities of individuals who are directly involved in making decisions to make a purchase of a product offered by the seller. Understanding purchasing decisions [10]. Consumer behavior is a complex psychological response, which arises in the form of unique individual behavior that is directly involved in the business of obtaining and using products, and determines the decision making process in purchasing products, including in repurchasing [12].

Then every company can try to simplify the decision making that will be done by consumers. The purchase decision indicators [13] that is:

- 1. Perfectionists (quality conscious consumers)
- 2. Be aware of the brand and price
- 3. Awareness of new models
- 4. Consumer habits

### 2.8. Online Repurchase

Repurchase intention is a positive attitude of consumers towards e-retailer that will generate repeat purchases (repeat buying behavior). Zhou et.al. (2009) and Kim et al, (2012), repurchase intention is that consumers are interested in making a purchase by using online shopping, consumer online shopping will be revisited in the future and consumers are interested in to recommend online shopping because they also use online shopping [14]

Define online repurchase intention as a customer's

desire to make a repeat purchase in the future. In this research, online repurchase intention is defined as customers wanting to buy back online products. The following indicators [15]:

- 1. Plan to buy the same product
- 2. Plan to try other products
- 3. Plan to buy more of the same product or other products

#### 3 RESEARCH METHODS

# 3.1. Object of research

The object of research in this study is online repurchase and purchasing decisions that are influenced by product innovation, online price promotions and trust.

### 3.2. Method of collecting data

The sample collection technique used in this study is the purposive sampling method, namely the community as consumers who use online applications in conducting product purchase transactions through online applications located in the South Tangerang-Banten and Jakarta regions.

# 3.3. Data Types and Sources

Types and sources of data in this study are: primary data sources that are obtained through questionnaires.

### 3.4. Population and Sampling Techniques

Sampling in this study was carried out using certain considerations [16], finding that for the SEM model, the appropriate sample size was between 100-200. If the sample size is too large, for example 400, then the method becomes "very sensitive" so that it is difficult to get good goodness of fit measurements, stating that the sample size guidelines depend on the number of indicators times 5 to 10.

# 3.5. Data Analysis Method

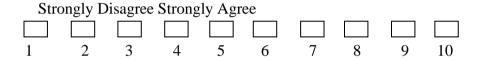
Data analysis, conducted for the purpose of: presenting empirical findings in the form of descriptive statistical data that explains the characteristics of respondents, especially in relation to the research variables used in hypothesis testing and inferential statistical analysis used to test the proposed research hypotheses and on that basis a conclusion is drawn. Statistical descriptive analysis with SPSS release 23.00.

This research was conducted in 4 stages, namely a preliminary survey, preparation of cake, data collection, and analysis. Analysis of the Structural Equation Modeling method was carried out with Amos 22.00 software. The measured variables are product innovation, online price promotion, trust, online purchasing decisions, and online repurchases.

Structural equation modeling is a tiered causal model that includes two main types of variables namely latent variables and observation variables. The analysis technique used to answer the hypotheses in this study uses the Structural Equation Modeling which is processed with the help of Amos 22.00 software.

#### 3.6. Materials / Tools, Research Instruments

1. The scale used in the preparation of the questionnaire is a rating scale from 1 to 10 to obtain data that are interval or intervally scaled Ferdinand data (2014; 206).



Respondents only need to check (check list) or check the statement box that is considered most in line with their expectations. Before analyzing the data, the validity and reliability tests are first performed. Validity test is intended to test research instruments. In this study, the validity of the instrument was tested on 30 respondents. Measured variables are said to be valid if the product moment correlation value: r yield> r table (critical value) matches the number of samples used. Reliability testing was carried out with Alpha Cronbach. Instrument testing is a tool that meets academic requirements so that it can be used as a tool to measure an object of measurement or collect data about a research

variable. Validity is the ability of a measuring tool to measure what should be measured. Reliability is how consistency (constancy in terms of accuracy) of the measuring instrument when used in the measurement process.

#### 4 RESULTS AND DISCUSSION

#### 4.1. Research Result

### 4.1.1. Description of Research Object

The identity of respondents in this study will be divided into three groups, namely the identity of respondents based on age, gender, age, and frequency of online purchase transactions in one month.

# \* Respondent Description

# a. Age of Respondents

**Table 1.** Age of Respondents

		Frequenc	Percent	Valid	Cumulative			
		у		Percent	Percent			
Valid	20-24	90	45.0	45.0	45.0			
	25-30	76	38.0	38.0	83.0			
	>3o	34	17.0	17.0	100.0			
	Total	200	100.0	100.0				

Source: Data processed by SPSS 23.00, 2019.

Based on table 1 above, the highest number of respondents with a range of ages 20-24 years amounted to 90 people (45%), aged 25-30 years totaling 76 people (38%), aged> 30 years totaling 34 people (17%). This shows that the majority of

respondents who make online transactions related to purchasing decisions and repurchase online have an age of 20-24 years or 45%. This means that the majority who make online purchases have a age of 20-24 years.

#### b. Gender

Table 2. Gender

		Frequenc	Percent	Valid	Cumulativ
		y		Percent	e Percent
Valid	Man	62	31.0	31.0	31.0
	Woman	138	69.0	69.0	100.0
	Total	200	100.0	100.0	

Source: Data processed by SPSS 23.00, 2019.

Based on table 2, the above shows that the highest number of respondents is female with a total of 138 people (69%), while the male gender is 62 people (31%). This shows that the majority of respondents who make online transactions are female.

# 4.1.2. Frequency of Online Purchases in One Month

**Table 3.** Frequency of online purchases in a month

		Frequenc	Percent	Valid	Cumulative	
	у		reicent	Percent	Percent	
Valid	1	130	65.0	65.0	65.0	
	2	55	27.5	27.5	92.5	
	3	15	7.5	7.5	100.0	
	Total	200	100.0	100.0		

Source: Data processed by SPSS 23.00, 2019.

Based on table 3, the above shows that the highest number of respondents' online purchases in one month is 130 people (65%). Transactions in one

month are twice as many as 55 people (27.5%) and three times as many as 15 people (7.5%).

\* Data Quality Test (Instrument Test)

### 4.1.2.1 Test Validity

Table 4. Item-Total Statistics

Cronbach's	
oha if	
tem	
leted	
.956	

Design change	142.2000	815.890	.804	.954
Creativity	141.4667	852.947	.467	.958
Distribution change	140.8000	876.924	.329	.959
Pay Administration	141.6667	817.816	.849	.953
system				
Product Price	142.4667	831.568	.704	.955
Price Perseption	142.0333	823.826	.841	.954
ProductPrice	141.2667	857.306	.429	.958
promotion				
Price competition	141.9000	821.541	.749	.954
Quality of Product	141.7333	814.133	.657	.956
Price				
Transaction safety	141.7333	834.754	.643	.956
Situs web safety	141.6333	810.930	.796	.954
Service in good situs	141.6333	820.309	.835	.953
Vendor/seller beliefe	141.9000	811.266	.652	.956
in				
Good store	141.8000	818.234	.796	.954
Costomerawarness	141.6000	822.455	.856	.953
insitus online				
Brand and price	141.3333	833.402	.808	.954
awarnessinsitus online				
ProductModel always	141.2000	824.579	.795	.954
insitus				
Customer always buy	141.7333	840.823	.741	.955
product in this situs				
Customrs want rebuy	141.5333	832.533	.776	.954
product in thissitus				
Customerplan to buy	141.5000	859.845	.525	.957
other productinsitus				
online				
Customer will buy	141.2000	826.303	.752	.954
same productmore				
than before				

Source: Data processed by SPSS 23.00, 2019.

Instrument validity test has the aim of knowing the extent of the accuracy and accuracy of the measuring instrument in carrying out its size function. The calculation is to compare r arithmetic with r tables.Based on Table 5 above, column 4 (Corrected Item-Total Correlation) or r count is compared with the value of r table in the sample of 30 samples. The value of r table is

0.361. The sum of all the r values above is above the r table, with the conclusion that all the data used in this study are valid.

### 4.1.2.2 Reliability Test

The reliability test results in this study can be seen based on data processing.

With the SPSS 23.00 program, as follows:

Cronbach's	N of Items	
Alpha		
.957		22

**Table 5.** Reliability Statistics

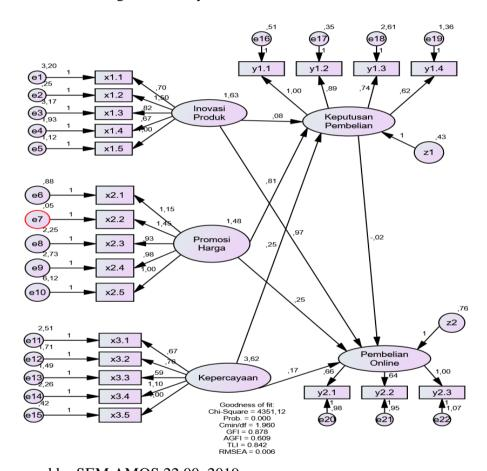
Source: Data processed by SPSS 23.00, 2019

Based on table 6 above, the Cronbach's Alpha value is 0.957. This value has a reliability coefficient above 0.6. This means that all indicators of the variables used reliably can be used as a benchmark in measuring consistency in

producing the same data, so that research can be continued.

#### 4.2 Discussion

# 4.2.1 Goodness of Fit model



Source: Data processed by SEM AMOS 22.00, 2019

Fig.1. Structural Model

The SEM test results in Figure 1, above show the magnitude of the standard regression coefficient (in SPSS called 'beta' or  $\beta$ ), and the squared multiple correlation value (in SPSS known as  $R^2$ ). The standard regression coefficient between the price promotion variable and the purchase decision is 0.806, which means the effect of price promotion on the purchase decision is 0.806. The value of the standard regression coefficient

between the trust variable and the purchase decision is 0.248, which means the influence of trust on the purchase decision is 0.248. The value of the standard regression coefficient between product innovation variables with the purchase decision of 1.156, which means the magnitude of the influence of product innovation on the purchase decision of 1.156. The standard regression coefficient between the purchase

decision variables and online purchases is 0.399, which means that purchasing decisions do not have the effect of 0.399 on repurchases.

The value of the standard regression coefficient between product innovation variables with repeat online purchases is 0.973, which means the effect of product innovation on repeat purchases is 0.973. The value of the standard regression coefficient between the variable price promotion with repeat online purchases is 0.252, which means that the effect of price promotion on repeat purchases is 0.252. The standard regression coefficient between the trust variable and online repurchase is 0.168, which means the magnitude

of the effect of trust on repeat online purchases is 0.168.

Furthermore, the squared multiple correlation (R<sup>2</sup>) value of the purchase decision variable is 0.734, which means product innovation, price promotion, and trust can only explain the purchase decision of 73.4%. While the value of R2 on the variable of online repurchase is 0.693 which means product innovation, price promotion, and trust are only able to explain the repurchase online at 69.3%.

# **4.2.2** Converting Flow Charts into Equations

The structural equations produced in this study are as follows:

**Table 6.** Regression Weights: (Group number 1 - Default model)

	>	6 · · · · · · · · · · · · · · · · · · ·			/	
			Estima	S.E.	C.R.	P
			te			
Purchase _	<	Price_Promotion	,806	,129	6,233	***
Decision						
Purchase _	<	Trust	,248	,034	7,397	***
Decision						
Purchase _	<	Product_Inovatio	,083	,047	1,751	,080,
Decision		n				
Purchase_Online	<	Purchase _	-,016	,161	-,098	,922
		Decision				
Purchase_Online	<	Product_Inovatio	,973	,097	10,05	***
		n			6	
Purchase_Online	<	Price_Promotion	,252	,153	1,646	,100
PurchaseOnline	<	Trust	,168	,063	2,682	,007

Source: Data processed by SEM AMOS 22.00, 2019.

Based on Table 8 above, a hypothesis can be proved as follows:

Purchase Decision = 0.083 product innovation + 0.806 price promotion + 0.249 trust

Repurchase Online = 0.973 product innovation + 0.252 promotion price + 0.168 trust

Purchase Decision = -0,016 repeat online purchases

Based on the above equation, the path coefficient is positive so that it will positively influence every change in the exogenous variable ((product innovation, price promotion, trust) in influencing endogenous variables (purchasing decisions). The path coefficient is positive so that it will positively influence every change in the exogenous variable ((product innovation, price promotion, trust) in influencing endogenous variables (repeat online purchases).

# 4.2.3. Structural Test Results of The Research Model

The overall model feasibility test was carried out using SEM with the help of Amos 22.00 software.

Table 7. Test Results of Goodness-of-Fit Index Struktural Proposed Model

Goodness of Fit Indix	Cutt of Value	Result	Model Evaluation
Chi-Square $(\chi^2)$	Small expected value	4351,12	Good
Significance Probabili	$ty(p) \geq 0.05$	0.000	Good
CMIN/DF	$\leq$ 2,00	1.960	Good
GFI	$\geq$ 0,90	0.905	Good
AGFI	$\geq$ 0,90	0.609	Marginal
TLI	$\geq$ 0,95	0.842	Marginal
CFI	$\geq$ 0,95	0.933	Good
RMSEA	≤ 0,08	0.006	Good

Source: Primer data processed, 2019.

Based on Figure 1. and table 9, it can be seen that the criteria in the goodness of fit test for the initial structural model still do not meet the recommended critical threshold, there are two criteria that indicate marginal (sufficient) values, namely AGFI, TLI.

# 4.2.4. Proof of Hypothesis

Proving the hypothesis in this study is to look at the causal relationship of each variable forming the model based on 7 hypotheses (H1 to H7). The model assessment is carried out to find out how far the hypothesized model fits or the model is able to explain the existing sample data. Before testing the research hypothesis, testing the instruments forming the research variables is conducted. A contract is said to have a good confirmatory model if it meets the criteria for goodness of fit. In addition, constructs must meet convergent validity and construct reliability. It is said to meet convergent validity if the value of standardized regression weight> 0.5 and probability is less than 0.05 ( $\alpha = 5\%$ ), while the value of reliability construct  $\geq 0.7$ .

Variables of product innovation, price promotion, trust, purchase decisions and repeat purchases online.

Table 8. Hypotesis test

		<b>200010</b> 00 113 p 0 000				
			Estimat	S.E.	C.R.	P
			e			
Purchase _	<-	Price_Promotion	,806	,129	6,233	***
Decision	-					
Purchase _	<-	Trust	,248	,034	7,397	***
Decision	-					
Purchase _	<-	Product_Inovatio	,083	,047	1,751	,080,
Decision	-	n				
Purchase _Online	<-	Purchase _	-,016	,161	-,098	,922
	-	Decision				
Purchase _Online	<-	Product_Inovatio	,973	,097	10,05	***
	-	n			6	
Purchase _Online	<-	Price_Promotion	,252	,153	1,646	,100
	-					
Purchase _Online	<-	Trust	,168	,063	2,682	,007
	-					

Source: Primer data processed, 2019.

# **4.2.4.1.** Effect of product innovation on online purchasing decisions

In Table 10 above, it shows that product innovation has a positive but not significant effect on online purchasing decisions. This can be seen in C.R. amounted to 1.751 which fulfilled the requirements namely <1.96 with a p value of 0.080 that met the requirements of> 0.05. From the above results being a H1 proofer cannot be accepted.

# 4.2.4.2. Effect of price promotion on online purchasing decisions

In Table 10 above, it shows that price promotion has a positive effect on online purchasing decisions. The nature of the positive influence is significant, this can be seen in C.R. of 6,233 who met the requirements of> 1.96 with a p value of 0,000 that met the requirements of <0.05. From the above results being a proof of H2 can be accepted.

# 4.2.4.3. Effect of trust in online purchasing decisions

In Table 10 above, shows that trust has a positive effect on online purchasing decisions. The nature of the positive influence is significant, this can be seen in C.R. of 7,397 who met the requirements of> 1.96 with a p value of 0,000 that met the requirements of <0.05. From the above results, a proof of H3 can be accepted.

# 4.2.4.4. Effect of product innovation on repeat online purchases

In Table 10 above, it shows that product innovation has a positive effect on repeat online purchases. The nature of the positive influence is significant, this can be seen in C.R. amounted to 10,056 that met the requirements of> 1.96 with a p value of 0,000 that met the requirements of <0.05. From the above results, a proof of H4 can be accepted.

# **4.2.4.5.** Effect of price promotion on repeat online purchases

Table 10 above shows that price promotion has a positive but not significant effect on repeat online purchases. This can be seen in C.R.

amounted to 1.646 which fulfilled the requirements namely <1.96 with a p value of 0.100 that met the requirements of> 0.05. From the above results being a proof of H5 is not acceptable.

# 4.2.4.6. Effect of trust on repeat online purchases

In Table 10 above, it shows that trust has a positive effect on repeat online purchases. The nature of the positive influence is significant, this can be seen in C.R. amounted to 2.682 which fulfilled the requirements> 1.96 with a p value of 0.007 which fulfilled the requirements namely <0.05. From the above results being a proof of H6 can be accepted.

# **4.2.4.7.** The effect of online purchasing decisions on online repurchases

This can be seen in C.R. amounting to -0.098 that meets the requirements of <1.96 with a p value of 0.922 that meets the requirements of> 0.05. From the above results being a proof of H7 is not acceptable.

### 5 CONCLUSIONS

Based on the results and previous discussion, the following conclusions can be drawn:

- 1. Product innovation has a positive but not significant effect on online purchasing decisions. This means that product innovations carried out as long as the producers/ sellers do not meet the criteria of consumer desires related to lack of design changes.
- 2. Price promotion has a positive effect on online purchasing decisions. The seller, in this case the vendor, should pay more attention and do updated information related to the price promotion that has been done so far, namely the price of the product must be in accordance with the benefits of the product.
- 3. Trust has a positive effect on online purchasing decisions. Vendor sellers must further increase the trust of consumers so that it will make consumers still decide to buy their products
- 4. Product innovation has a positive effect on repeat online purchases. This means that product innovations carried out as long as the producers/ sellers must meet the criteria of

consumer desires related to the lack of design changes.

- 5. Price promotion has a positive effect on online purchasing decisions. The seller, in this case the vendor, should pay more attention and do updated information related to the price promotion that has been done so far, namely the price of the product must be in accordance with the benefits of the product.
- 6. Trust has a positive effect on online purchasing decisions. Vendor sellers must further increase the trust of consumers so that it will make consumers still decide to buy their products. This study has limitations, namely the object of observation conducted in this study is only on consumers/customers who purchase products online with a total of 200 people, it is recommended that more respondents be added.

Suggestions for future research is to be able to use other variables outside the studied variables in order to obtain more varied results on online repurchases. Future research should look for other additional variables such as customer satisfaction, product availability.

#### References

- [1] Arul. 2017. Impact of Social Media in Online Shopping. ICTACT Journal On Management Studies, August 2017, Volume: 03, ISSUE: 03. ISSN: 2395-1664 (ONLINE).
- [2] Garimaet. al 2015. Impact of Sales Promotion Technique Used by Online Dealers on Consumers. International Journal of Applied Sciences and Management (IJASM).Vol. 1, no.1, 63-78, 2015.ISSN 2413-3396
- [3] Zan Mao. 2015. Effect of Online Reviews on Consumer Purchase Behavior. Journal of Service Science and Management, 8, 419-424. http://dx.doi.org/10.4236/jssm.2015.83043
- [4] Kotler, Philip dan Gary Amstrong. (2008).Prinsip-Prinsip Pemasaran. Translated by Bob Sabran. MM. Edisi 12. Jakarta:

- Erlangga.
- [5] Bayu. 2014. Pengaruh Inovasi Produk dan Harga terhadap Minat Beli Mie Sedaap Cup. Jurnal Ilmu Manajemen | Volume 2 Nomor 4 Oktober 2014.
- [6] Harun et al. 2018. Pengaruh Inovasi Produk dan Harga Terhadap Keputusan Pembelian Sepeda Motor Yamaha di Kota Tangerang Selatan. Perspektif Vol. XVI No. 1 Maret 2018.
- [7] Achmadet a. 2015. Pengaruh Promosi Online dan Persepsi Hargat erhadap Keputusan Pembelian (Survei Pada Pelanggan Aryka Shop di Kota Malang). Jurnal Administrasi Bisnis (JAB) | Vol. 21 No. 1 April 2015
- [8] Samar et al 2017. Inspecting the Role of Intention to Trust and Online Purchase in Developing Countries. Journal of Socialomics. DOI: 10.41 72/2167-0358.1000191
- [9] Ratna. 2015. Pengaruh Harga dan Kepercayaan terhadap Keputusan Pembelian secara Online (STUDI KASUS PADA HARAPAN MAULINA HIJAB JOMBANG). EKSIS Volume X No.1, April2015
- [10] Wenny. 2015. Analisis Pengaruh Harga dan Kepercayaan Terhadap Minat Beli dan Implikasinya pada Keputusan Pembelian Produk Secara Online Melalui Media Sosial Facebook (Studi Kasus Di Forum Jual-Beli Kota Pangkalpinang.
- [11] Marjesi. 2015. Pengaruh Gaya Hidup, Kepercayaan dan Kualitas Informasi Terhadap Keputusan Pembelian Online (StudiKasus: Zalora.Com)
- [12] Lily. 2017. What Effects Repurchase Intention of Online Shopping. International Business Research; Vol. 10, No. 12; 2017
  ISSN 1913-9004 E-ISSN 1913-9012
  Published by Canadian Center of Science and Education.
- [13] Ella. 2012. Analisis Faktor-Faktor Kunci Dari Niat Pembelian Secara Online (STUDY KASUSPADA KONSUMEN

- FESH SHOP) Key Factors Analysis of Online Repurchase (Case Study on Consumers Shop Fesh). Jurnal Bisnis dan Ekonomi (JBE), September 2012, Hal. 126
- [14] Ferdinand A., 2014, Metode Penelitian Manajemen, Edisi 5, Badan Penerbit Universitas Diponegoro, Semarang
- [15] Lin, C., Lekhawipat, W., 2014. Factors affecting online repurchase intention, Industrial Management & Data Systems, Vol. 114 No. 4, pp. 597-611. https://doi.org/10.1108/IMDS-10-2013-0432